UNCTAD National Workshop Jamaica

30 May - 1 June 2017, Kingston, Jamaica

"Climate Change Impacts and Adaptation for Coastal Transport Infrastructure in Caribbean SIDS"

Coastal Transportation Infrastructure in the Caribbean – An Economic Context

By

Willard Phillips

UN-ECLAC Subregional Headquarters for the Caribbean, Trinidad and Tobago

This expert paper is reproduced by the UNCTAD secretariat in the form and language in which it has been received.

The views expressed are those of the author and do not necessarily reflect the views of the UNCTAD.

COASTAL TRANSPORTATION INFRASTRUCTURE IN THE CARIBBEAN – AN ECONOMIC CONTEXT

UNCTAD National Workshop Jamaica

"Climate change impacts and adaptation for coastal transport infrastructure in Caribbean SIDS", May 30 – June 01, 2017

Willard Phillips

ECLAC

INTRODUCTION

- ► Airport Infrastructure
- Sea transport Infrastructure
- ▶ Economics: Contribution, Costs and Markets
- Regional Context Integration of systems and markets
- ▶ Risk and Resilience
- **ECLAC's Efforts**





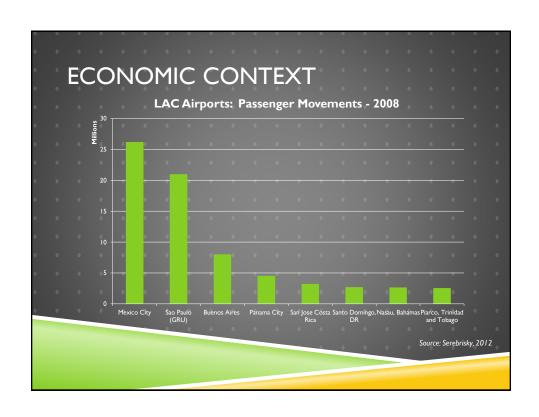


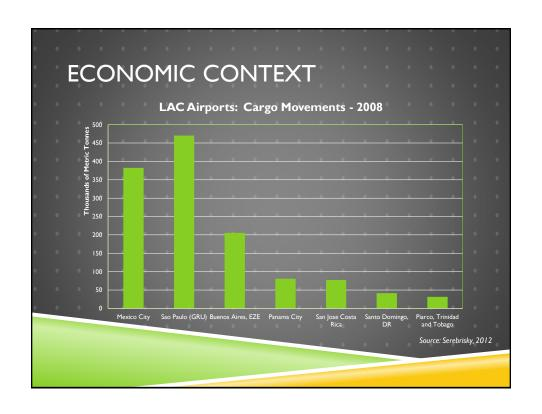


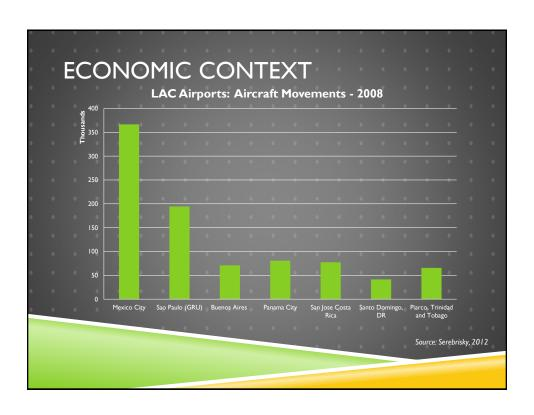
ECONOMIC CONTEXT – GENERAL CHARACTERISTICS (LAC)

- In global terms, LAC airports are smaller
- ▶ Have fewer aircraft movements
- ► Handle smaller cargo volumes
- Have greater reliance on international passengers for financial viability
- Great heterogeneity among regional airports
- Situation is even more limiting in the Caribbean

Source: Serebrisky, 2012







ECONOMIC CONTEXT

- Airports are critical to tourism business in the Caribbean
- Tourism contributes between 10% and 75% of GDP for most destinations
- Tourism employment 8% 80%


Source:WTTC 2015



CARIBBEAN SEAPORTS Typically three types — Cargo — commercial/industrial Cruise Marinas



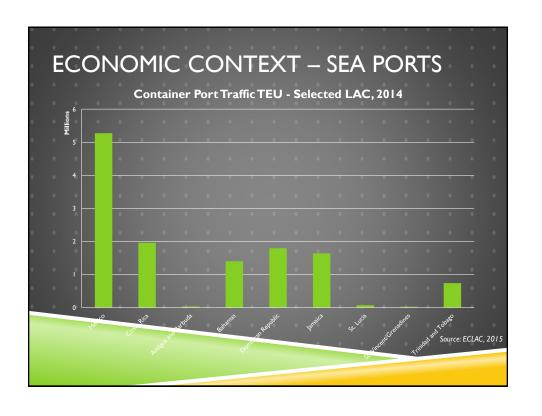


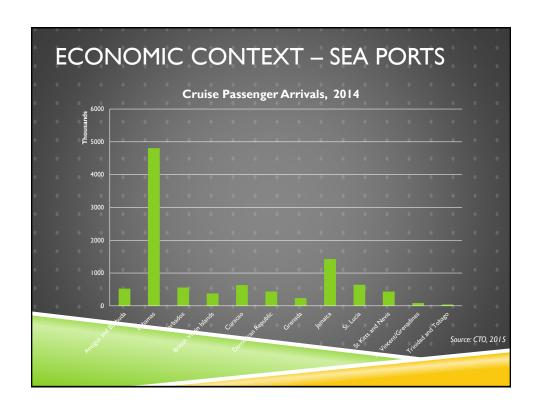






ECONOMIC CONTEXT – SEA PORTS Seaports are critical to trade Also tourism business in the case of Cruise tourism Capital Investments include Commercial Ports, Cruise Terminals, and Marinas







REGIONAL CONTEXT

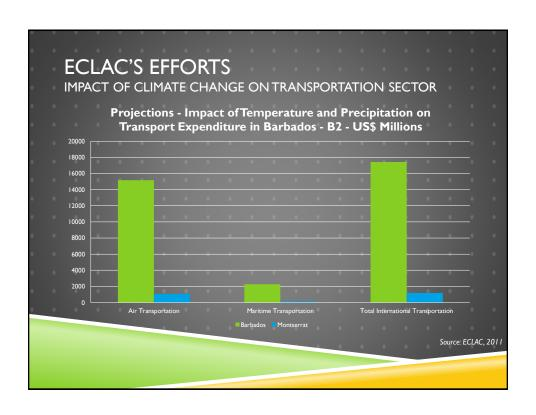
- Large number of very small markets imply high fixed cost per capita for transportation infrastructure
- Limited scope for economies of scale
- Limited opportunities for PPP in infrastructure developments
- Results in inefficient intra regional transportation systems in terms of costs and time

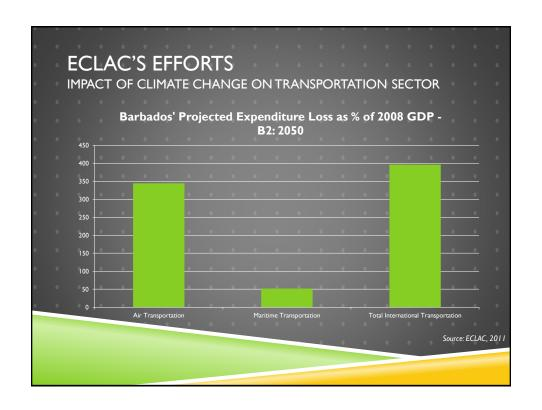
RISK AND RESILIENCE

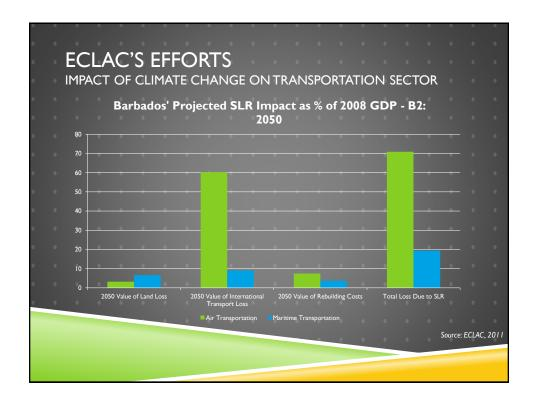
- Increased frequency and intensity of natural events means greater risks of infrastructure loss
- ▶ Higher risk coverage costs, and costs to invest
- ► Greater need for infrastructure redundancy investment
- Implications for integrating air and maritime transportation

ECLAC'S EFFORTS

- Assessment of Economic Impact of Climate Change on the transportation sector
- Demand Model for Maritime PassengerTransportation
- Recreational Demand for Yachting Services







ECLAC'S EFFORTS

DEMAND MODEL FOR MARITIME PASSENGER TRANSPORTATION IN THE CARIBBEAN

- Demand Model estimated using unbalanced panel data set for 15 destinations for period 2000 2014
- Significant Variables:
 - ▶ Real fare of service (Elasticity: -1.17% to -0.91%)
 - ▶ International economic activity (Elasticity: 1.5%)
 - Number of Passengers arriving by Air (Elasticity 0.27% 0.30%)

Source: ECLAC, 2013

ECLAC'S EFFORTS DEMAND MODEL FOR YACHTING AND MARINA SERVICES IN THE CARIBBEAN

- Recreational Demand Model estimated for OECS countries
- ► Significant Variables:
 - Corporate Profits in source markets (Elasticity: -0.83)
 - ► Airline jet fuel price(Elasticity: -0.58)
 - Frequency of hurricanes (Elasticity -0.07)

Source: ECLAC, 2013

